


WVBA CONVENTION

NOVEMBER 8-10, 2013

HARRISON COUNTY PARKS AND RECREATION CENTER

CLARKSBURG, WEST VIRGINIA



West Virginia Basketmakers Association 15 Year Convention November 8-10, 2013

CONTENTS

Convention Committees and Volunteers / Location and Directions 1
Week-End Schedule2
Raffle/Door Prízes, Someone Else's Treasures, Sílent Auction,
Meal Menu and Tee-Shirt Information3
Class/Basket Descriptions4-12
Classes by Teacher13-14
Teacher's Bíos15
Hotel Information16
Vendor Information17
15th Year Conference Tee-Shirt Information18
Registration Instructions19
Registration Form20

Convention Committee Volunteers

Convention Co-coordinators ————————————————————————————————————	———Selena Straughn/Tricia Wilson
Jury Committee ——————————————————————————————————	WVBA and Western Weavers
Facilities/On Site Registration ————————————————————————————————————	Homespun
Class Registration/Name Tags ————————————————————————————————————	Western Weavers
Raffle/Door Prizes (give out/record) ————————————————————————————————————	Kim Canady and Gayle Roush
Teacher Liaison —	
Welcome Gifts ————————————————————————————————————	Homespun
Convention Brochure —	——— Mound Weavers Guild, CEOS
Meals ————	- Sharon Flanagan and Nancy Sealey
Hotel Information/Door Prizes ————————————————————————————————————	North Central
Volunteers do not necessarily have the time,	they just have the heart.

Driving Directions

Traveling from the West on Rt. 50 before reaching Clarksburg

Turn right onto WV 98 E (0.4 miles)

Take the 1st left continuing on WV 98 E (2.4 miles)

Turn right onto US-19 S/Milford St. (1.1 miles)

Harrison County Recreation Center will be on the left

Traveling from the South

Take I-79 N to Rt. 50, go past Clarksburg

Turn left onto WV 98 E.

Take the 1st left continuing on WV 98 E (2.4 miles)

Turn right onto US-19 S/Milford St. (1.1 miles)

Harrison County Recreation Center will be on the left.

Week-end Schedule

Friday

1:00 pm—5:00 pm Classes 5:00 pm—6:00 pm Dinner 6:00 pm—10:00 pm Classes

Saturday

8:00 am—12:00 pm Classes 12:00 pm—1:00 pm Lunch 1:00 pm—5:00 pm Classes 5:00 pm—6:00 pm Dinner

6:00 pm—? WVBA Business Meeting

Election of Officers

Feature Basket Raffle

Bingo

Raffle and Door Prizes
Traveling Basket Plaque

Sunday

8:00 am—3:00 Classes 12:00 pm—1:00 pm Lunch

Friday and Saturday "Someone Else's Treasures" table will be available.

Raffle/Silent Auction

There will be a silent auction this year, so bring those address labels to place on the raffle ticket if you don't want to write your name a hundred times. Each guild is asked to bring 4-5 baskets to donate for the auction. If you don't belong to a guild you are still welcome to donate an item. We encourage everyone to participate.

Someone Else's Treasures

You've heard the quote, "One man's trash is another man's treasure". This year we will again have a table set up for you to bring those baskets items you have had for years and still haven't used on your baskets. If you find something on the table you could use, it is yours. Just deposit a monetary donation for it in the box on the table. Whatever you think it is worth to you. It is a win-win situation: Someone was able tot give away something they didn't want, and someone else was able to find that item they just had to have. The money collected will be used to help sponsor a scholarship for next year's convention.

Menu

Friday Dinner	Pulled Pork and Salad
Saturday Lunch	Soup and Salad
Saturday Dinner	Baked Steak Dinner
Sunday Lunch	Leftovers

Drinks provided throughout the weekend: Tea, coffee, soft drinks, and water. Meals provide at Harrison County Parks and Recreation building where the convention is held. You will not be charged extra for meals, they are included in your registration fee. Breakfast is on your own.

Attendees are asked to bring a snack item to share: If you would like please bring your recipe to share in our next newsletter.

Convention Tee Shirts

We will be offering **PREORDER ONLY** tee shirts with the convention logo "We'ave Got a Reason to Celebrate" (as seen on the cover).

They are 100% preshrunk, ladies' fit.

Prices are: S-1X \$15.00

2X-3X \$16.75 SEE REGISTRATION FORM TO ORDER!!

4X \$17.50

FRIDAY CLASSES



Day and Night

Karen Griffith

16" L x 11" W x 8" H

1:00 pm

Natural reed forms the inside of this double wall basket beginning on an 8" x 12" slotted base. The black outside wall is accented with a six strand triple weave and finished with soft black braided handles.

\$60.00

Intermediate

8 hrs.



Bling Bling Basket Name Tag Barb McNally

4.25" x 7/8"

1:00 pm

Students will learn the even count peyote stitch to create a beaded panel for a name tag holder. 11/0 Japanese delica beads in iridescent colors will be used. The panel will be glued to the holder upon completion. A good project for anyone wanting to learn beading. All materials including name tag holder will be provided. Teacher will also have battery powered Ott-Lites for use in class.

\$28.00

8 hrs.



8" Melon Basket

Cathy Cupp

8" w x 10" l x 3" h

1:00 pm

Having trouble with your ribs? Take this beginner class and learn a super easy God's eye and easy rib placement.

\$39.00

Beginner

Friday classes continue.....



Flat Bottom Egg

cathy cupp

8"WX10"WX3"H

1:00 pm

This is the class for those unsure about making rib baskets. Learn a super easy God's eye, easy rib placement and compensating.

\$39.00

Intermediate

4 hrs.

<u>Fiesta</u>

Patty Feather

12 1/2" x 14 1/2" x 5"

1:00 pm



This double wall basket was designed to fit a Fiesta baking dish. Woven with dyed reed on the inside and natural reed on the outside. A false rim is added for the wooden lid to sit on. Fineshed with raspberry reed above the false rim and matching ceramic handles. A multi-colored draw pull is attached to the wood lid for a festive look.

\$75.00

8 hrs.

Skíttles

Patty Feather

9" díameter x 8" hígh

1:00 pm

This very colorful quadrifoil basket is woven on a wood base with ceramic feet. The quadrifoil technique will be taught along with ending the pattern and going to a regular over-under weave. Shaping will alos be discussed. The rim is lashed with waxed linen with an outside filler. Dyed and natural reed is used for weaving this basket.

\$65.00



Cruzan Caddy

Patty Feather

10" × 10" × 8"

1:00 pm



This basket was designed by my husband while he was in St. Croix. It is started as four individual baskets, then woven together as one, every three rows inside and out. Two leather handles are added with a turned wood hand hold to carry the weight of whatever you choose to carry. Could also be used for a variety of other things such as gardening tools, remotes, kitchen utensils, or picnic supplies. Natural reed is used with basic start-stop weaving. May finish rimming on your own after class.

\$70.00

Intermediate

8 hrs.



Fancy Market

Karen Griffith

16" L X 12" W X 10" H

2:00 pm

This was our prototype for the Black and White Twist that some of you have made. This one is woven in natural reed with black accents and tops off with a fancy rim using black waxed linen. An oak slotted base and octagon handle are used in the basket construction

\$50.00

All levels

7hrs.



Black Cat

KarenGriffith

7" díameter x 5" hígh

3:00 pm

Cat head base construction is used to begin this adorable small basket. Woven in all black reed the basket is finished with a beautiful Japanese rim and embellished with natural bone beads.

\$34.00

intermediate

6 hrs

Kit cost: \$36.00

Friday classes continue....



Pretty Pie

cathy cupp

12" diameter 10" including handle

6:00 pm

Woven on a drilled base, this basket is designed to be fun. Learn a fast rolled round reed border and how to create a sturdy woven handle. Have lots of tips on round reed weaving.

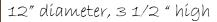
\$39.00

Beginner/Intermediate

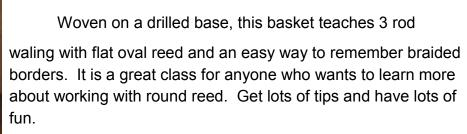
4 hrs.

Studio Surprise

cathy cupp



6:00 pm





Beginner/Intermediate



Saturday CLASSES



Sable

Karen Griffith

12"L x 10" W x 8.5"h

8:00 am

Sable begins on a slotted wood base using black and natural spokes. The sides are woven in a continuous twill topped off with a wrapped handle using black hamburg cane to form a triple braid.

\$50.00

Intermediate

8 hrs.

The Night Owl Basket Maker

Barb McNally



8:00 am



Show everyone who you are? This is an odd-count peyote stitch bracelet using 11/0 Japanese Delica beads. It will be finished off with sterling silver crimp bars and sterling silver ball and socket clasp. Different color combinations will be available. An easy beginners project. Teacher will have battery powered Ott-lites for use in class.

\$25.00

Beginner

8 hrs.

Night and Day Bracelet

Barb McNally

6.7" X .75"

8:00 am



Do you make your baskets during the day or at night? Or maybe at all times of the day? This odd count peyote stitched bracelet in 11/0 Japanese delica beads shows alternating panels of color as backgrounds for the baskets. Bracelet will be finished with sterling silver crimp bars and a sterling silver ball and socket clasp. Color choices for the border will be available. A good, easy project for anyone who has never beaded but is intrigued by it. Battery powered Ott-lites for use in class will be provided.

\$30.00

Beginner



Striped or Checkered Bean Pot

cathy cupp

5" díameter, 3 1/2" hígh

both at 8:00 am

Have fun weaving your choice of checkered or striped bean pots. Wire swing handles. Color options will be available.

\$29.00

Beginner/intermediate



Tortoise Shell Tiered Basket

Patty Feather

Bottom 12" x 3" top 8"x 3" total height 13" 8:00 am

A great center piece for your kitchen table or counter top. Two baskets woven on a wooden base with Tortoise Shell cane, dyed Hamburg cane and reed. Basic and twill weaving techniques will be taught. Wooden parts will be provided to glue together when finished with baskets.

\$75.00

Intermediate

6-8 hrs



Red Arrows Market Basket

Patty Feather

9" x 8"

8:00 am

A Cherokee market basket woven with a Lightning twill pattern. Died spokes create an arrow pattern on the sides of the baskets. An over three-under three twill and reading a graph will be learned.

\$65.00

Intermediate

Saturday classes continue.....



Beaded Vase

Karen Griffith

8.5" hígh x 3.5" díameter

9:00 am

Begin with a black slotted base attached to a permanent glass mold to create this striking black over white vase. Flat oval spokes, dyed hamburg cane, a folded rim and a bead embellishment are used to complete the project. Need a small packing tool.

\$36.00

All levels

チhrs.



Bucket of Berries

12" H x 12" D X 20" H with handle

Karen Gríffith

10:00 am

Bucket of Berries begins on a 10" slotted oak base. Weaving is done in an over 2 under 2 continuous twill concentrating on shaping. The basket is finished with a 12" octagon handle and accented with deep burgundy pip berries and rusty stars. Weavers may use imaginations with this basket. Make it a little shorter, taller or give it a waistline. This is just a fun basket to experiment with.

\$52.00

All levels

6 hr



Christmas '94

cathy cupp

1:00 pm

Class is for beginner to intermediate students with basic basket skills to complete basket in 4 hours.

\$30.00 Beginner/intermediate 4 hrs.

Saturday classes continue....



The Green Cat

Patty Feather

10" X 11" X 10"

8:00 am

This dark green cathead has an over two pattern that spirals up around the basket. A round notched handle with extra long ears is attached to the basket with a Gods Eye that continues on to lash the rim of the basket. Shaping will be emphasized.

\$65.00

8 hrs.

SUNDAY CLASSES



Patty Feather

20" x 20" x 4"

8:00 am



This big basket is very basic and very impressive. Woven with natural and dyed dark brown reed. Basic weaving skills will be learned along with arrow twinning. Four 5/8" wide leather handles are added to all four sides of the basket.

\$60.00

Beginner/Intermediate

4 hrs.



Double Wide Recipe Basket

Patty Feather

5" x 14" x 4"

8:00 am

Woven on a divided wood base with natural and dyed reed. Basic weaving and arrow twinning skills will be taught. An iron drawer pull, in the shape of a fork or spoon, will be added to the front of the basket to hold the recipe card while being read. A set of recipe cards and dividers will come with kit.

\$55.00

Beginner/Intermediate

4 hrs

Sunday Classes



Winterberry

Karen Griffith

5.75" D X 3" H

8:00 am

Winterberry is a quick, fun basket intended to be used as a candy dish or large candleholder. Begin on a slotted wood base, use basic basket construction and add mini burgundy pip berries to embellish. Fun! Fun!

\$14.00

All levels

2 hrs.



Heritage Basket

cathy cupp

10" D x 10" H

8:00 am

This is a very sturdy basket with 7/8" spokes that will be split when weaving the sides. Weaves quickly and allows for individual shaping. Basic knowledge of twilling and continuous weave needed to finish class.

\$39.00

Beginner/Intermediate

4 hrs.



My Passion Beaded Pin

Barb McNally

1.25" x 1.75"

8:00 am

Wear your passion on you lapel. Pin is stitched in odd-count peyote using 11/0Japanese delica beads. The beaded panel will be stitched to a 2 inch kilt pin upon completion. A good beginning project for non-beaders. Teacher will provide battery powered Ott-lites for use in class.

\$20.00

Beginner

Classes by Teacher

Please note that not all classes start at the same time. Some teachers who are teaching more than one class will stat one basket at one time and the next and hour or two later.

Teacher:	Karen Griffith		
Day	Basket Name	Hours	Begin time
Friday	Day & Night	8 hrs	1:00 pm
Friday	Fancy Market	7 hrs.	2:00 pm
Friday	Black Cat	6 hrs.	3:00 pm
Saturday	Sable	8 hrs.	8:00 am
Saturday	Beaded Vase	7 hrs.	9:00 am
Saturday	Bucket of Berries	6 hrs.	10:00 am
Sunday	Winterberry	2 hrs.	8:00 am

Teacher: Barb McNally

Day	Basket Name	Hours	Begin Time
Friday	Bling Bling Basket Name Tag	8 hrs.	1:00 pm
Saturday	The Night Owl Basket Maker	8 hrs.	8:00 am
Saturday	Night & Day Basket Bracelet	8 hrs.	8:00 am
Sunday	My Passion Beaded Pin	4 hrs.	8:00 am

Classes by Teacher

Teacher:	Cathy	Cupp
----------	-------	------

Day	Basket Name	Hours	Begin time
Friday	8" Melon Basket	4 hrs.	1:00 pm
Friday	Flat Bottom Egg	4 hrs.	:00 pm
Friday	Pretty Pie	4 hrs.	6:00 pm
Friday	Studio Surprise	4 hrs.	6:00 pm
Saturday	Stripped Bean Pot	4 hrs.	8:00 am
Saturday	Checkered Bean Pot	4 hrs.	8:00 am
Saturday	Christmas '94	4 hrs.	1:00 pm
Sunday	Heritage Basket	4 hrs.	8:00 am

Teacher: Patty Feather

Day	Basket Name	Hours	Begin Time
Friday	Fiesta	8 hrs.	1:00 pm
Friday	Skittles	8 hrs.	1:00 pm
Friday	Cruzan Caddy	8 hrs.	1:00 pm
Saturday	Tortoise Shell Tiered	8 hrs.	8:00 am
Saturday	Red Arrows Market	8 hrs.	8:00 am
Saturday	The Green Cat	8 hrs.	8:00 am
Sunday	The Big Square	4 hrs.	8:00 am
Sunday	Double Wide Recipe Basket	4 hrs.	8:00 am

TEACHER'S BIO'S

CATHY CUPP

When Cathy made her first basket almost 30 years ago, little did she know she would start, own, and operate "Cupp Basket & Supply" (now K & K Creations). She has spent her years making baskets, writing patterns, selling supplies, and teaching classes. Over the years, she has introduced over 10,000 people to basket weaving through weekly workshops at Massanutten Resort. She specializes in teaching beginner and intermediate classes for guilds and seminars. Cathy says good technique taught to beginners makes happier basket makers as well as more "long term" weavers. After 25 + years and 4500 baskets, she is still experimenting with materials, technique, and design.

Patty Feather

Patty began weaving in the year of 2000, attending numerous conferences and exploring unusual materials and techniques in her designs. Patty has been teaching professionally for nine years, starting in a mixed media artist's guild in Paducah KY, and expanding her exposure by forming active guilds in Paducah and Mayfield KY, and Evansville IN. Patty has a BA in education, and resides in Florida with her husband. Patty's basket making supply business, Feather Baskets, is based out of her home, where she develops new basket designs. She spends most of her time teaching at conferences, retreats [KY, TN, IN, NC, WV, GA, OH, VA, IL, FL, PA, MO, MI, schools, guilds, and any group interested in learning about basket weaving.

Karen Griffith

Karen was first exposed to weaving at the Sauder Village in Archbold, Ohio in 1990. She has been weaving, teaching and designing since then. You might meet her at many of the state weaves or special guild events. She works out of her studio in Pleasant Lake, Indiana where she teaches weekly classes and is the owner of Farmer's Wives Baskets. After teaching in the public schools of Indiana for 33 years, Karen is now able to spend time reading, knitting, spending time with her precious grand-children and of course, weaving.

Barb McNally

it all started with a tube of seed beads from the local Ben Franklin when I was twelve. I fell in love with beading, but pushed it to the back burner when I went to college. I didn't return to it for almost thirty years. When I rediscovered beading, it became an obsession. I love working with 11/0 Japanese delica beads, incorporating baskets into my designs. Making bracelets are my favorite, but pins, amulet pouches and pendants are a close second.

HOTEL INFORMATION

Hilton Garden Inn 606 Emily Dr. Clarksburg, WV 26301 (304) 326-8125

Days Inn & Suites 112 Tolly Dr. Bridgeport, WV 26330 (866) 267-9053

Wingate by Wyndham Bridgeport 350 Conference Center Way Bridgeport, WV 26330 (866) 276-6393

Super 8 Bridgeport/Clarksburg 168 Barnett Run Bridgeport, WV 26330 (866) 281-6817

> Sleep Inn Bridgeport 115 Tolly Dr. Bridgeport, WV 26330 (866) 295-5798

Best Western Bridgeport Inn 100 Lodgeville Rd. Bridgeport, WV 26330 (304) 842-5411

\$90 plus tax - we have 15 rooms held, cut-off is Oct. 8

Mictrotel Inn & Suites Bridgeport 201 Conference Center Way Bridgeport, WV 26330 (866) 272-4856

Hampton Inn Bridgeport/Clarksburg 1515 Johnson Ave. Bridgeport, WV 26330 (866) 279-5332

Travelodge Bridgeport/Clarksburg 1235 W. Main St. Bridgeport, WV 26330 (866) 286-0843

Holiday Inn Express & Suites Bridgeport 20 Sweetbrier Lane Bridgeport, WV 26330 (866) 298-0996

PLEASE NOTE THAT WVU HAS A HOME FOOTBALL GAME THIS WEEKEND AND HOTELS WILL FILL UP QUICKLY. MAKE YOUR RESERVATIONS EARLY.

KB Enterprises

Keith and Bobbie Galyon

Bobbie started weaving in 2007 when our neighbor invited her to join in a day of weaving. Since then basket weaving has become a large part of her life. Bobbie enjoys the fellowship with other weavers and the different styles of baskets she has learned to use in her weaving. Along with her weaving, Bobbie is partners with her husband Keith in the business of supplying basket weavers with the supplies needed to weave baskets.

Keith helps in the business by doing most of the heavy and serious woodworking. Bobbie has become more confident around the machines and tools used to manufacture wood bases for basket weavers. Bobbie and Keith can make just about any shape or size wooden base you might need for your basket.

Sugar Maple, also known as Hard Maple, is used as material for stock bases and also used in special orders unless the buyer requests a specific wood such as Red Oak, White Oak, Cherry, Black Walnut, Poplar or whatever can be obtained. For special orders and depending on the quantity, we need about 1-2 weeks lead time to produce the request. Any special orders you might have a need of to be delivered at the November State Weave-in, we request you contact us as soon as possible to afford us the time to prepare your order. Call us for a quote on orders you might be thinking about. If you have a pattern or specific needs it helps to make sure we produce the design you want.

Reed, D handles, Flat top handles, muffin handles, some tools and basket accessories will be available for cash and carry.

KB Enterprises 1399 Indian Run Road Salem, WV 26426 304-783-5540

CONVENTION TEE-SHIRT!!!

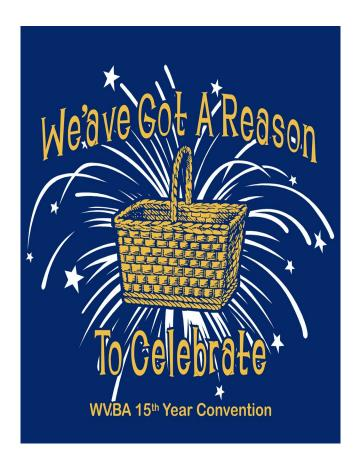
"WE'AVE GOT A REASON TO CELEBRATE"

As this is the WV Basketmakers Association's 15th year convention, we are offering tee shirts on a <u>PREORDER basis ONLY</u>. The tee-shirts are royal blue with gold shimmer and white screen printing with the design below. They are made of 100% preshrunk, ladies' fit. Prices are:

S - 1X \$15.00

2X - 3X \$16.75

4X \$17.50



Registration Instructions

Registration fees for the 2013 WVBA Convention are:

<u>WVBA Members</u> - Full Conference **Early** Registration due by **August 31, 2013 - \$45.00 WVBA Members** - Full Conference **Final** Registration due by **October 1, 2013 - \$45.00**

Non-Member - Full Conference Registration \$75.00

<u>Day Registration</u> - WVBA Members \$15.00 / Non-Members \$20.00 (does not include evening meal on Saturday).

Please read the following instructions carefully.

- 1. Members of the WVBA will receive the 2013 Convention Booklet. Non-members will be charged a pre-paid fee of \$5.00 for the Convention Booklet and it will include a membership form, or they may download it from the WVBA website. Teachers for the Convention need to register if they are taking classes.
- 2. You must use the registration form provided in the convention class booklet or on the website to register. Please make a copy for your records. **Please print clearly or type.** Classes are assigned on a first come first serve basis. You should list more than one class for each time period. Only listing one class will not guarantee you will get that class.
- 3. Your registration fee must accompany the registration form along with a stamped, self-addressed No. 10 envelope (4"x9"). **Please make checks payable to WVBA.** Teachers must pay registration if they are taking classes.
- 4. Registration forms and registration checks are to be returned to:

Gail Hutchinson 1604 2nd Street Milton, WV 25541

- 5. When you have been notified of your class assignments all checks for the class fees must be made payable to the teacher(s) for each assigned class(es) and dated November 8, 2013. Class fees must be sent to Gail Hutchinson by October 18, 2013 or classes will be forfeited.
- 5. No cancellations after October 18, 2013. NO EXCEPTIONS
- 7. Questions? Call Gail Hutchinson at 304-743-5424.

Note: NO Collapsible buckets, Please note basket size when making your selections. In order to maximize the number of baskets being offered, ALL teachers are teaching multiple baskets during the same time period. Don't forget to bring your basket making tools and any of those specified.

Our webpage will have the Convention Booklet on it. The Web address is:

http://pages.suddenlink.net/wvbasektmakersassoc/index.html

REGISTRATION FORM

WV Basketmakers Association - We'ave Got a Reason to Celebrate - November 8-10, 2013

Please mark your preferences of classes (1-3) for all days

FRIDAY		
BASKET NAME	TEACHE	ER COST
1		
2		
3		
SATURDAY		
BASKET NAME	TEACHE	ER COST
1		
2		
3		
SUNDAY		
BASKET NAME	TEACHE	ER COST
1		
2		
3		
14170		
KITS	TEA CUE	-0.07
BASKET NAME	TEACHE	ER COST
1		
2		
3		
TEE SHIRT PREORDER	(S-1X:—\$15, 2X-3X	(—\$16.75, 4X—\$17.50)
Size: Quantity:	NAME	:
Size: Quantity:		::
Size: Quantity:		
TOTAL AMOUNT: \$		<u>. </u>

Please complete this form and return it along with your registration check and self-addressed stamped envelope to Gail Hutchinson at 1604 2nd Street, Milton, WV 25541.

PLEASE MAKE SURE TO ENCLOSE THE APPROPRIATE REGISTRATION FEE PER THE "REGISTRATION INSTRUCTIONS" PAGE.

WVBA Membership January 1, 2013 – December 31, 2013



Please print.

Name				
Address				
City		State	Z	Zip+4 of guild)
Phone		E-mail		
I am a me	ember of a West	Virginia guild.	(Name o	of guild)
I am NOT	a member of a	West Virginia g	guild.	
Basketry Busin	ess Name			
(A business that	sells basket supp	plies, basketry re	related ite	tems, or baskets)
I have j	joined as a teach	er/ business me	ember an	nd I would like my basketry business
listed in the annu	ual membership	booklet.		
Basketry Busin	ess Phone #			
Basketry Busin	ess Web Site			· · · · · · · · · · · · · · · · · · ·
New Member _	Renewal			
Are you a bask	etry teacher?	YES	NO	
Are you a vende	or? $\overline{\mathbf{YE}}$	\overline{S} NO		
Membership is			apply.)	
				s you to Newsletter, and receive Con
vention booklet.				<i>,</i>
(Individua	ıls under 18 on J	an. 1. or 80+ ve	ears mem	nbership \$10.00)
				0.00 Entitles you to the same as indi-
				vend, or participate in the Market Place
at Convention.				,, p
Paying by	Cash	Check #	<u> </u>	
Please make che				
Please send che		,	1	,
Gayle Roush	• • • • • • • • • • • • • • • • • • • •			
2336 Vanco Roa	d			
Gallipolis OH 45	5631			
740-245-9007				
e-mail <u>rou</u>	ısh5@hotmail.com	:		